



Vinit Teredesai
Chief Financial Officer

UP NEXT

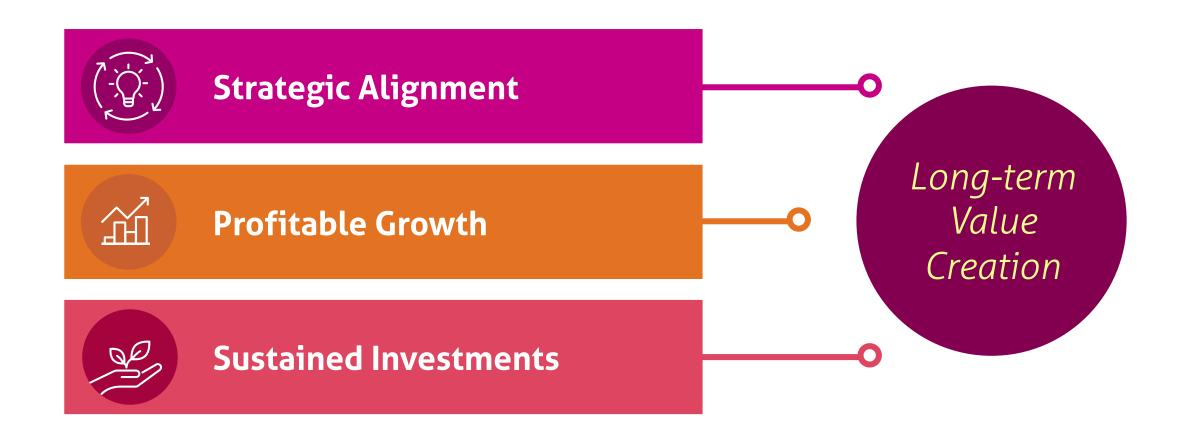
Maximizing Shareholder Value



Get to the future, + faster*

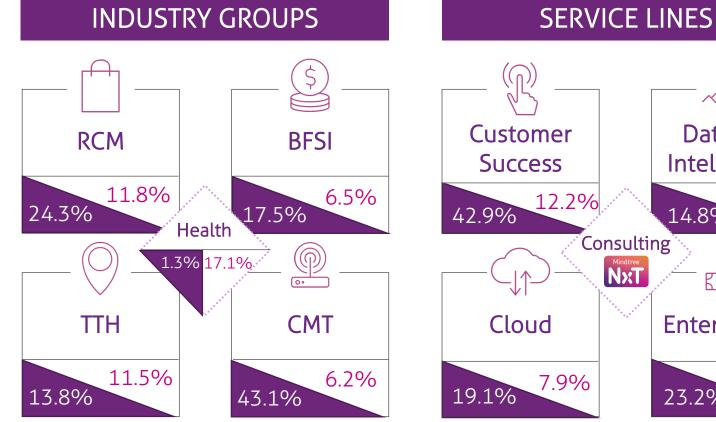
Vinit Teredesai Chief Financial Officer

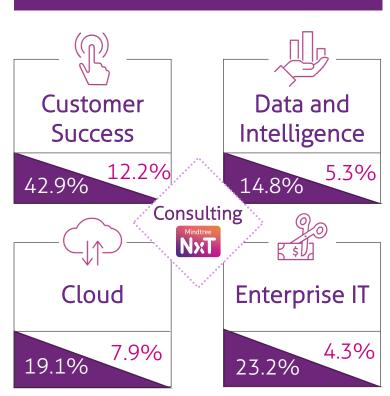
Our Commitment to Maximizing Value

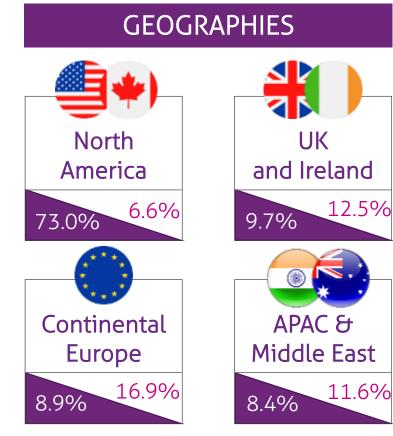




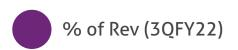
Delivering On Our Simple and Focused Strategy...







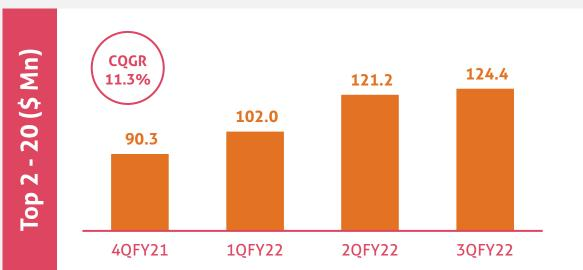
Company CQGR: 8.3%

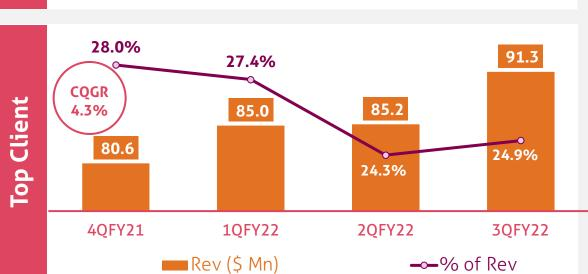


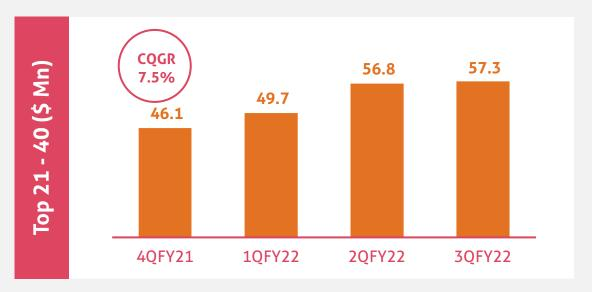




...With Growth Acceleration Across Our Client Bands



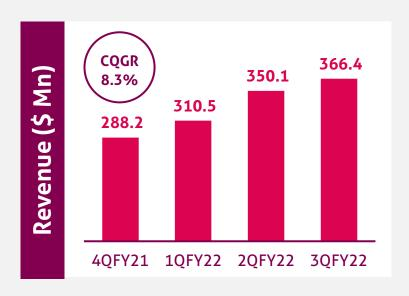


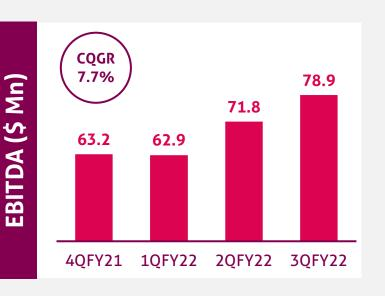


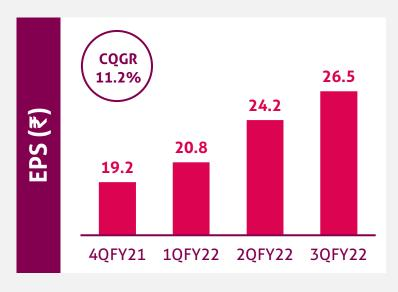
Revenue (LTM)	Q4FY21	Q3FY22
\$1Mn+ clients	118	136
\$5Mn+ clients	44	52
\$10Mn+ clients	20	33
\$20Mn+ clients	7	9
\$50Mn+ clients	1	1
\$100Mn+ clients	1	1

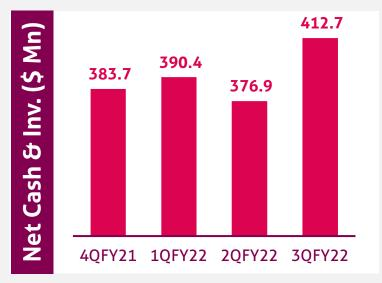


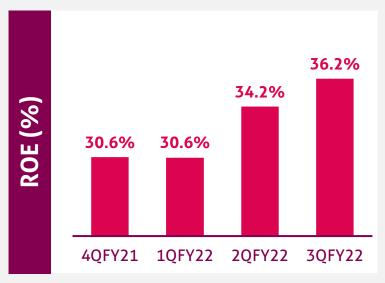
Growing Profitably, With Focus On Efficiency











Strong growth,
driving operating leverage and
sustaining robust margins
through rigorous efficiency
management



Our Disciplined Investments to Drive Future Growth



Expanding Hyperscaler Ecosystem



Select M&A and Structured deals



Go-to-Market and Sales



Industry X.O, Healthcare & Next-Gen Tech



Consulting and Domain capabilities



Environmental, Social, Governance



Distributed Global Delivery Model



Rejuvenating Talent Strategy



Strong Fundamentals, Leading To Maximizing Value

Cash & Investments

At an all-time high \$412.7 Mn

Strong Balance Sheet

3QFY22 OCF to EBITDA at 87.7% | FCF to EBITDA at 77.6%

Market Capitalization

Increased: 92% | Highest: 140%

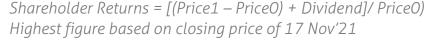
Dividend Payout

Dividend payout ratio 35%+

Shareholder Returns

Superior returns: 94% | Highest returns: 141%

Market Capitalization and Shareholder Returns based on period: 1 Apr'21 – 31 Jan'22





Committed to Long-term Value Maximization



Excellence in Integrated Reporting & High Standards of Governance

