

Mindtree A Larsen & Toubro Group Company

## **INVESTOR PRESENTATION** October 2019

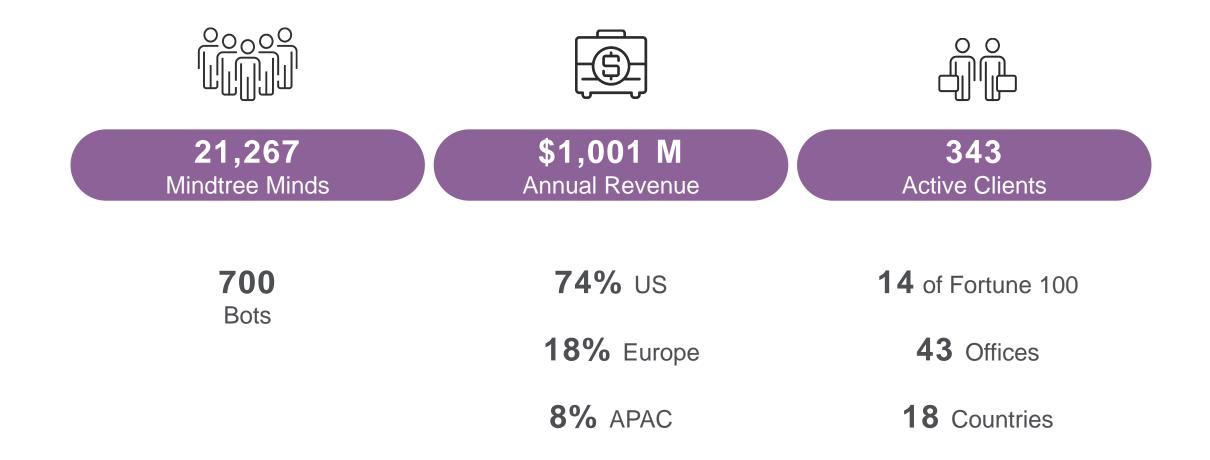
Welcome to possible

## Safe Harbor

Certain statements in this release concerning our future growth prospects are forward-looking statements, which involve a number of risks, and uncertainties that could cause actual results to differ materially from those in such forward-looking statements. The risks and uncertainties relating to these statements include, but are not limited to, risks and uncertainties regarding fluctuations in earnings, our ability to manage growth, intense competition in IT services including those factors which may affect our cost advantage, wage increases, our ability to attract and retain highly skilled professionals, time and cost overruns on fixed-price, fixed-time frame contracts, client concentration, restrictions on immigration, our ability to manage our international operations, reduced demand for technology in our key focus areas, disruptions in telecommunication networks, our ability to successfully complete and integrate potential acquisitions, liability for damages on our service contracts, withdrawal of governmental fiscal incentives, political instability, legal restrictions on raising capital or acquiring companies outside India, and unauthorized use of our intellectual property and general economic conditions affecting our industry. Mindtree may, from time to time, make additional written and oral forward looking statements, including our reports to shareholders. The Company does not undertake to update any forward-looking statement that may be made from time to time by or on behalf of the Company.



## Mindtree at a Glance\*





## Offerings


Travel, Transportation & Hospitality		G, Retail & nufacturing	Banking, Financial Services & Insurance		Hi-Tech & Media		
Solution Architecture - Central Architecture Group							
Digital (e-commerce, Marketing, Mobile, Cloud) Data- warehouse & Analytics	ERP (SAP)	EAI (BPM, SOA)	Engineering R&D	Test Engineering	Infrastructure Management	Mainframe & Midrange	
Project & Program Management							
Agile Application Development & Maintenance		Managed Services		Applic	Application Maintenance Services		



We are way ahead in the Digital evolution journey compared to industry

### GREAT QUALITY, DELIVERED FASTER







#### **Digital Transformation**

Delivering complex digital programs at scale with better quality and faster time to market

#### Integrated DevSecOps & Automation

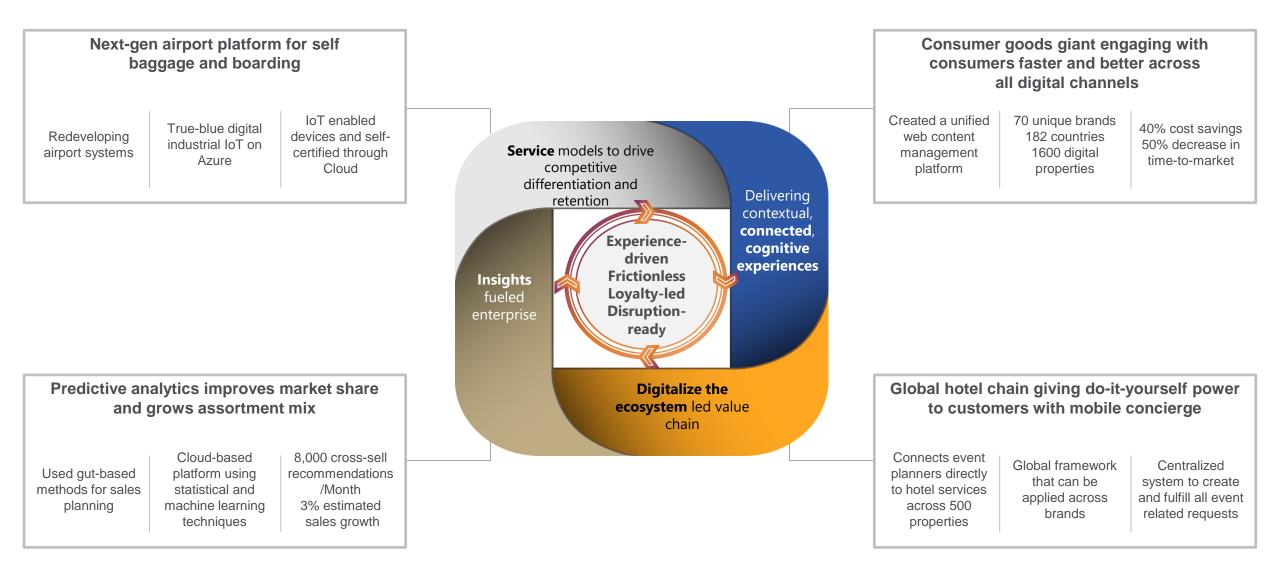
Transform Run organization driven by automation and integrated operations platform

#### **Beyond Digital**

Help Customers reimagine their Enterprise with IOT, AI, Blockchain etc.



## Make Digital Real – Delivering Unique Value to Clients





## Recognitions

 ISG

 INFORMATION

 SERVICES

 GROUP\*

Mindtree named US Leader and Global Rising Star in Consulting and Services in the ISG Provider Lens™: Transformational IoT Services – Technology, Solutions, Platforms, and Industries 2019 Quadrant Report **ISG** INFORMATION SERVICES GROUP\*

Mindtree named US Rising Star in Connected Cars in the ISG Provider Lens™: Transformational IoT Services – Technology, Solutions, Platforms, and Industries 2019 Quadrant Report

ISG INFORMATION SERVICES GROUP\*

Mindtree named Rising Star USA in SAP BW/4 on HANA and BW on HANA Transformation & Operations in the ISG Provider Lens<sup>™</sup> SAP Hana & Leonardo Ecosystem Partners 2019 Quadrant Report

Mindtree named Rising Star Global in SAP Cloud Platform Support Services in the ISG Provider Lens™ SAP Hana & Leonardo Ecosystem Partners 2019 Quadrant Report

ISG INFORMATION SERVICES GROUP\* Mindtree named Leader for the Managed

Services Archetype

(mid-sized deal focus) in

the ISG Provider Lens™

Private/Hybrid Cloud

Data Center Services &

Solutions 2019

**Quadrant Report** 

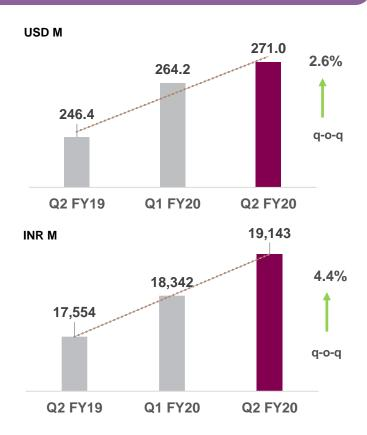
Mindtree has been awarded the prestigious Mother Teresa Award for Corporate Citizen in recognition for its industry leading practices in driving social impact

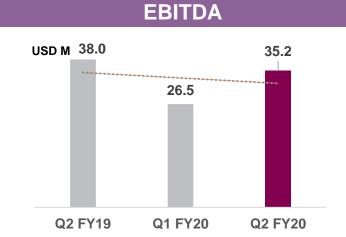


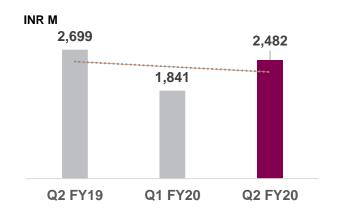
**Quarterly Financial Overview** 

## Performance Highlights

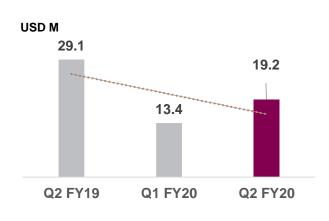
Revenue

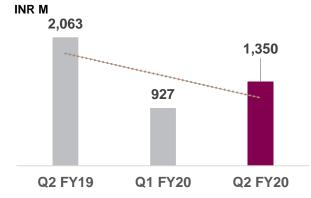






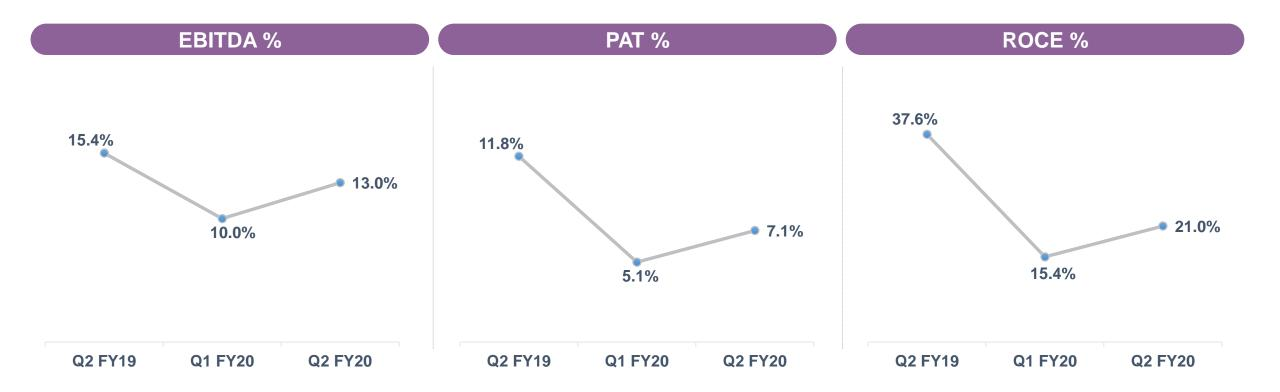
#### Net Profit







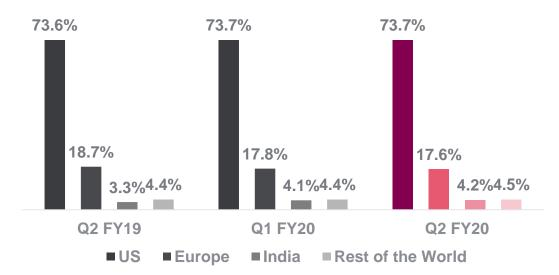
## Key Ratios in \$ terms



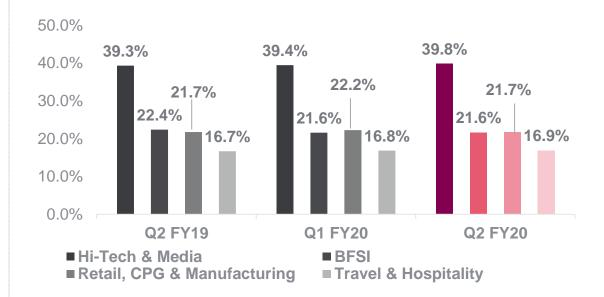


#### **Market Distribution**

#### Industry Distribution



US q-o-q growth 2.7%, y-o-y growth 10.2% Europe q-o-q growth 1.5%, y-o-y growth 3.8%

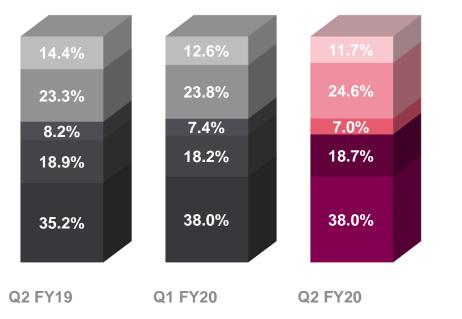


Hi-Tech & Media q-o-q growth 3.6%, y-o-y growth 11.4% Travel & Hospitality q-o-q growth 3.3%, y-o-y growth 11.9% BFSI q-o-q growth 2.8%, y-o-y growth 6.3%



#### **Service Line Distribution**

#### **Digital Distribution**



■ Digital ■ Test Eng ■ Package Solutions ■ IMTS ■ ADM and Product Eng

23.9% 23.8% 20.7% 10.5% 10.5% 3.6% 0.4% Q2 FY19 Q1 FY20 Q2 FY20 Q2 FY20

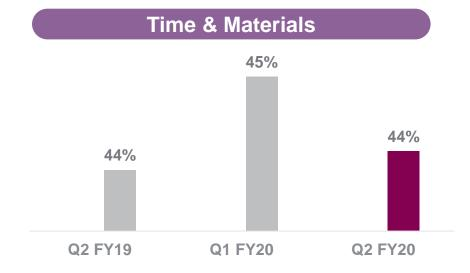
■ Interactive ■ Data Science and Engineering services ■ Cloud Services ■ Others

3 strategic pillars under Digital

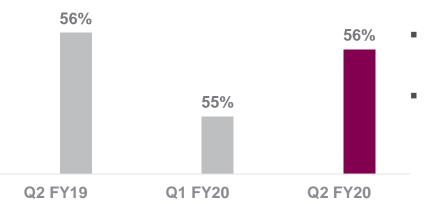
Digital q-o-q growth 2.5%, y-o-y growth 18.8%



## **Engagement and Client Composition**

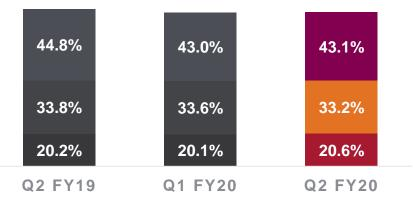


Fixed Cost, Fixed Monthly



- Balanced revenue concentration
- Revenue acceleration in focused strategic accounts

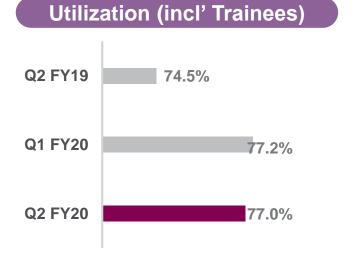
■ Top Client ■ Top 5 Clients ■ Top 10 Clients

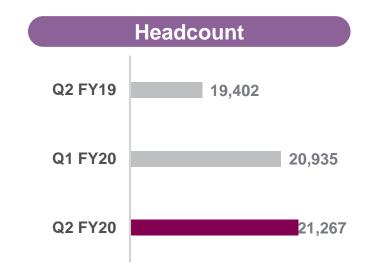


Revenue	Q2 FY19	Q1 FY20	Q2 FY20
\$100 mn clients	1	1	1
\$50 mn clients	1	1	1
\$25 mn clients	4	4	4
\$10 mn clients	21	23	21
\$5 mn clients	44	46	47
\$1 mn clients	111	122	130



## **Employee Metrics**



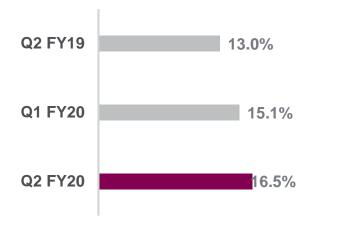


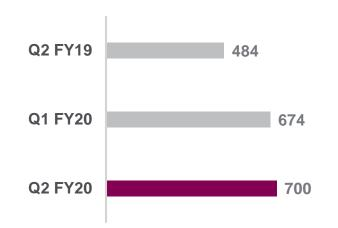


Average Experience in Years

- Net additions during the quarter 332
- Women employees 32%
- Nationalities 74

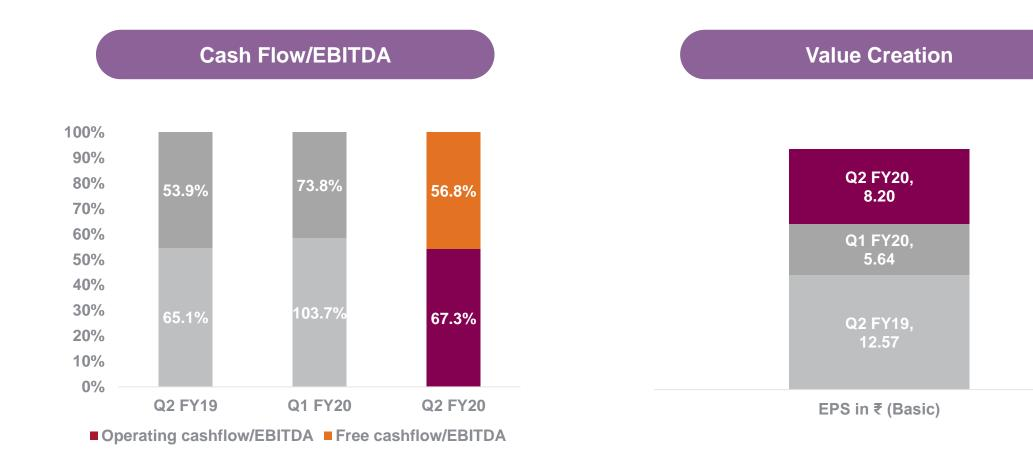
Attrition





**BOTs** 

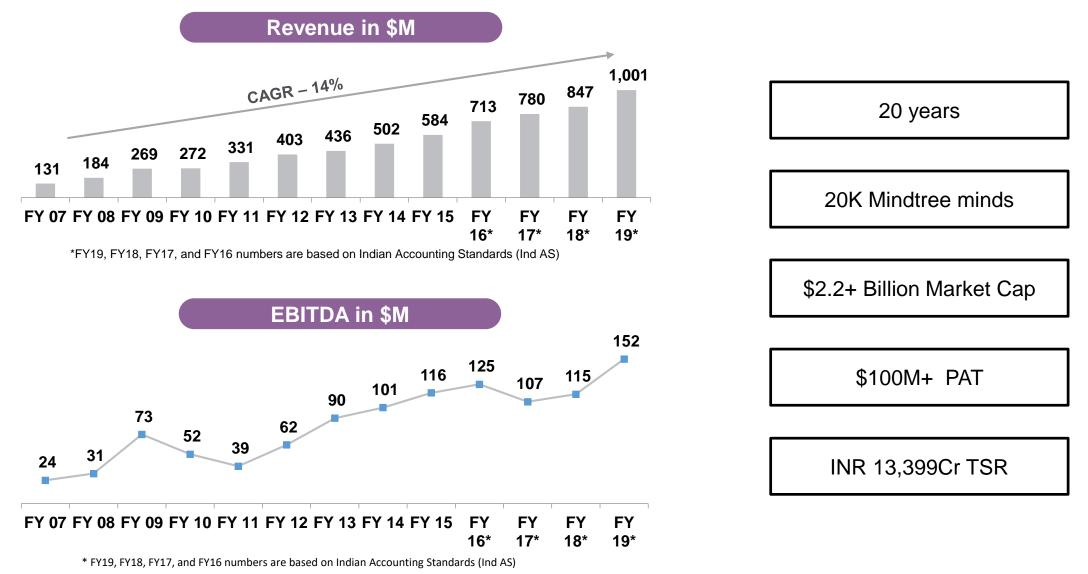
🧼 Mindtree





Annual Financial Overview

## **FY19** Achievements





# Welcome to possible