

Welcome to possible

INVESTOR PRESENTATION July 2019

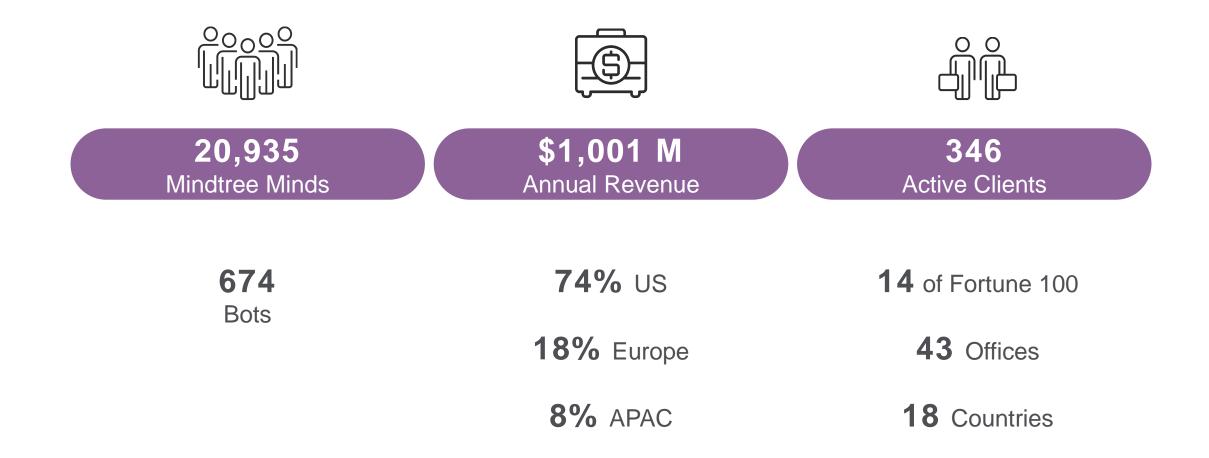
Make Digital Real | Execute Smart

Safe Harbor

Certain statements in this release concerning our future growth prospects are forward-looking statements, which involve a number of risks, and uncertainties that could cause actual results to differ materially from those in such forward-looking statements. The risks and uncertainties relating to these statements include, but are not limited to, risks and uncertainties regarding fluctuations in earnings, our ability to manage growth, intense competition in IT services including those factors which may affect our cost advantage, wage increases, our ability to attract and retain highly skilled professionals, time and cost overruns on fixed-price, fixed-time frame contracts, client concentration, restrictions on immigration, our ability to manage our international operations, reduced demand for technology in our key focus areas, disruptions in telecommunication networks, our ability to successfully complete and integrate potential acquisitions, liability for damages on our service contracts, withdrawal of governmental fiscal incentives, political instability, legal restrictions on raising capital or acquiring companies outside India, and unauthorized use of our intellectual property and general economic conditions affecting our industry. Mindtree may, from time to time, make additional written and oral forward looking statements, including our reports to shareholders. The Company does not undertake to update any forward-looking statement that may be made from time to time by or on behalf of the Company.



Mindtree at a Glance*





Offerings


| Travel, Transportation & Hospitality | | CPG, Retail & Manufacturing | | Banking, Financial Services & Insurance | | Hi-Tech & Media | | |
|---|--------------|--------------------------------|--------------------|--|----------------------------------|-------------------------|--|--|
| Solution Architecture - Central Architecture Group | | | | | | | | |
| Digital (e-commerce, Marketing, Mobile, Cloud) Data- warehouse & Analytics | ERP (SAP) | EAI (BPM, SOA) | Engineering R&D | Test Engineering | Infrastructure Management | Mainframe & Midrange | | |
| Project & Program Management | | | | | | | | |
| Agile Application Development & Maintenance | | Managed Services | | Applic | Application Maintenance Services | | | |



We are way ahead in the Digital evolution journey compared to industry

GREAT QUALITY, DELIVERED FASTER







Digital Transformation

Delivering complex digital programs at scale with better quality and faster time to market

Integrated DevSecOps & Automation

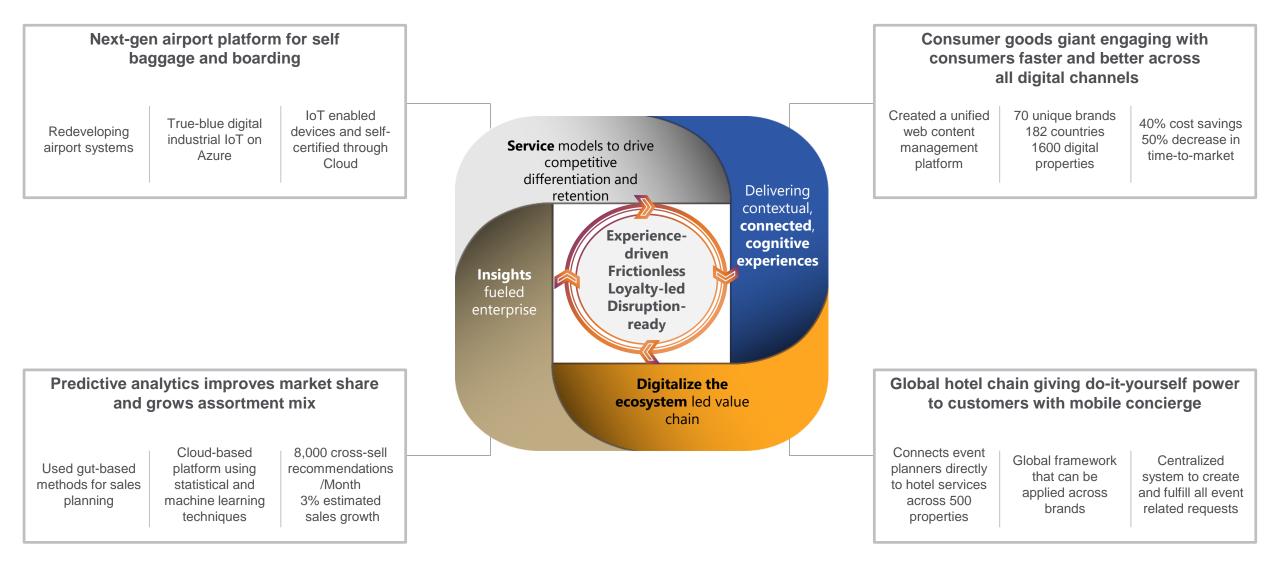
Transform Run organization driven by automation and integrated operations platform

Beyond Digital

Help Customers reimagine their Enterprise with IOT, AI, Blockchain etc.



Make Digital Real – Delivering Unique Value to Clients





Recognitions

"Compliance leadership Summit & Awards 2019" awarded Mindtree as "Best Compliance Framework of the Year"

UBS FORUMS

"ISG Provider Lens™ 2019" awarded Mindtree's Salesforce Practice as a Leader in USA & Rising Star in Germany



INFORMATION SERVICES GROUP® ISG recognizes Mindtree for Digital Transformation and featured in the newly published ISG book Digital Excellence

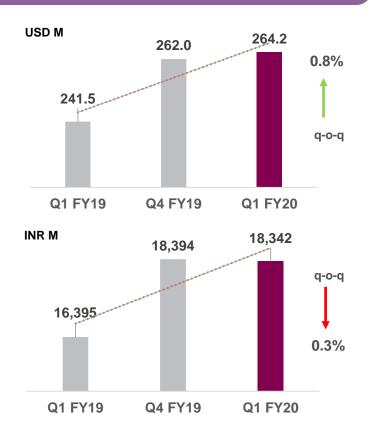




Quarterly Financial Overview

Performance Highlights

Revenue



EBITDA

39.9

Q4 FY19

2,803

*26.5

Q1 FY20

1,841

Q1 FY20

USD M

34.0

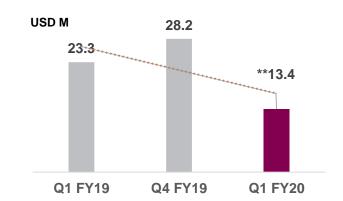
Q1 FY19

2,310

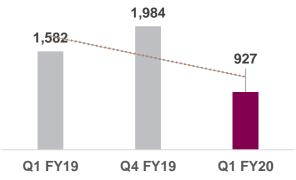
Q1 FY19

INR M









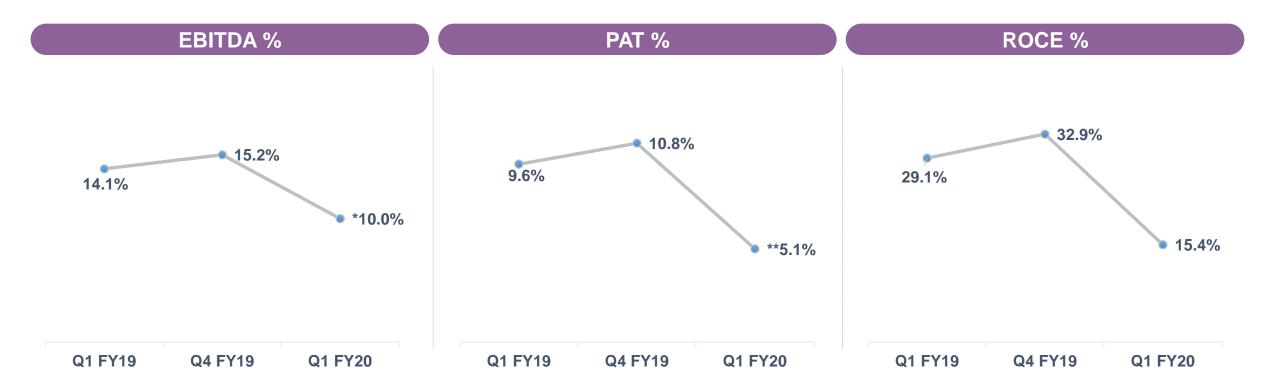
*Impact due to compensation revision & one time special award to all employees to mark 20th anniversary of the company

Q4 FY19

** As per the EBIDTA note



Key Ratios in \$ terms



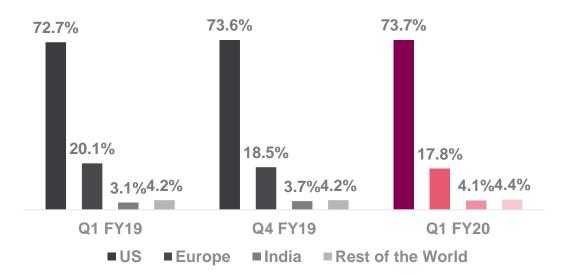
*Impact due to compensation revision & one time special award to all employees to mark 20th anniversary of the company

** As per the EBIDTA note

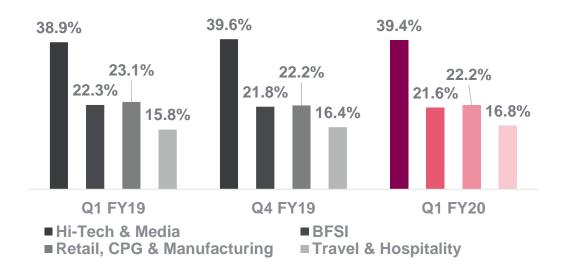


Market Distribution

Industry Distribution



US q-o-q growth 0.9%, y-o-y growth 10.8%



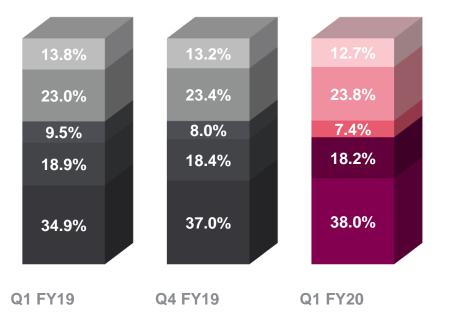
Hi-Tech & Media q-o-q growth 0.2%,y-o-y growth 10.9%

Travel & Hospitality q-o-q growth 3.6%, y-o-y growth 16.6%

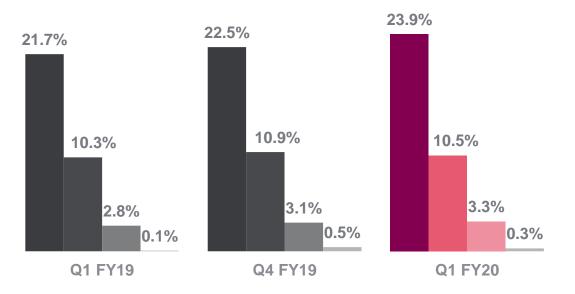


Service Line Distribution

Digital Distribution



■ Digital ■ Test Eng ■ Package Solutions ■ IMTS ■ ADM and Product Eng



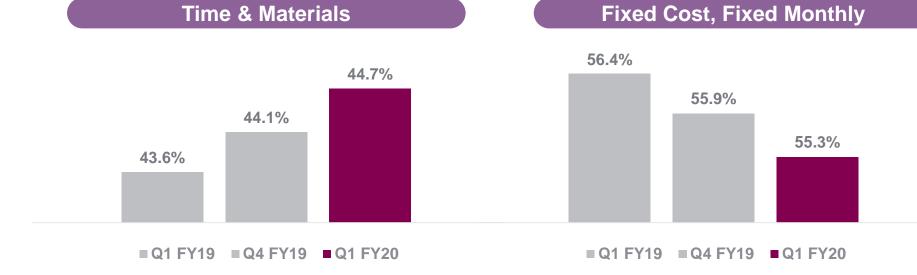
■ Interactive ■ Data Science and Engineering services ■ Cloud Services ■ Others

3 strategic pillars under Digital

Digital q-o-q growth 3.7%



Engagement and Client Composition



Balanced revenue concentration

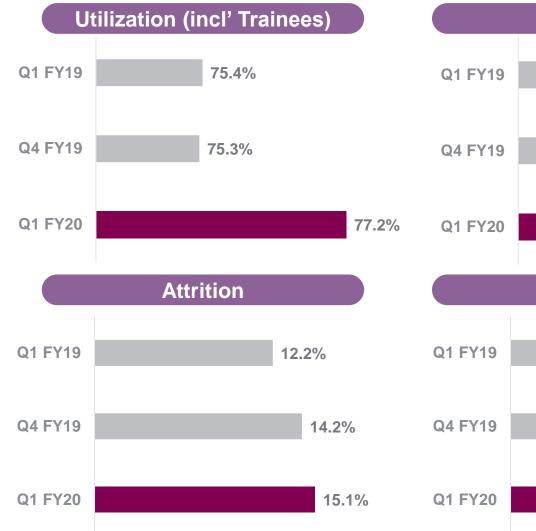
 Revenue acceleration in focused strategic accounts

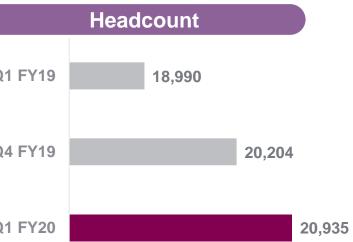


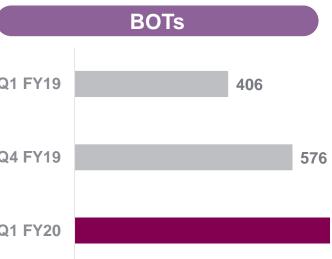
| Revenue | Q1 FY19 | Q4 FY19 | Q1 FY20 |
|------------------|---------|---------|---------|
| \$100 mn clients | 1 | 1 | 1 |
| \$50 mn clients | 1 | 1 | 1 |
| \$25 mn clients | 4 | 4 | 4 |
| \$10 mn clients | 19 | 23 | 23 |
| \$5 mn clients | 39 | 45 | 46 |
| \$1 mn clients | 117 | 120 | 122 |

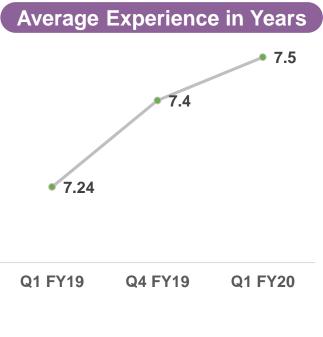


Employee Metrics





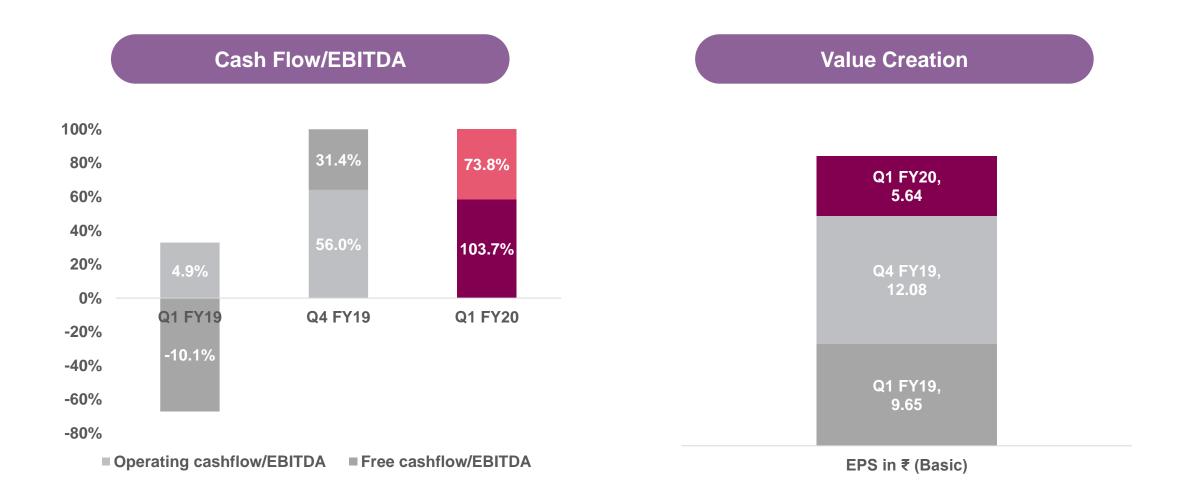




- Net additions during the quarter 731
- Women employees 30%
- Nationalities 73

674

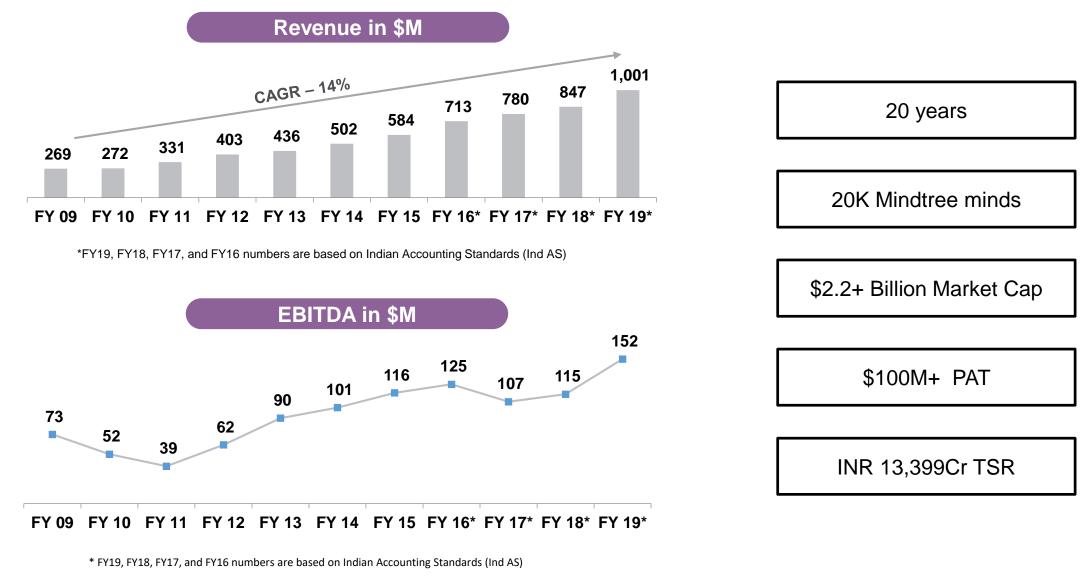






Annual Financial Overview

FY19 Achievements





Welcome to possible