Orchard Learning Advisory

Engineer of tomorrow

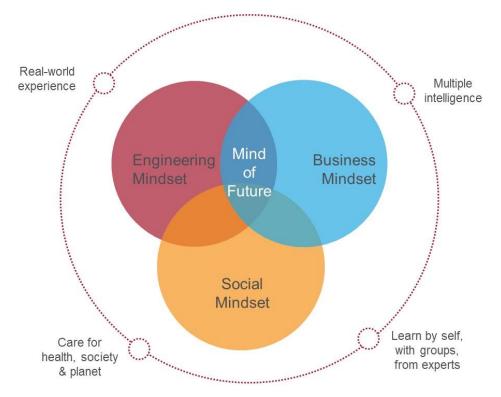
The Global Learning Center in Mindtree Kalinga has been designed to create engineers of tomorrow. To work in the global, hyper-connected world of tomorrow where everything is touched by technology, an engineer will need very different mindset and capabilities. The transition from me to the world - my work, my organization, my customer, my industry, my society, my planet – will need to happen. What does this new world order look like and how can we create the engineer of tomorrow?

Change in Mindset

The real-world challenges cannot be solved through traditional engineering mindset alone. We will need a confluence of (a) Business mindset to understand our client's business challenges (b) Engineering mindset to use the latest technologies and engineer the right solution and (c) Social mindset to consider the impact of solutions to communities and our planet. This mindset permeates every aspect of the center and the programs it hosts.

New Age Learning

The IT workforce of the future will need more than a math-logical approach. Multiple intelligences such as visual-spatial, verbal-linguistic, interpersonal, intrapersonal, bodily-kinesthetic are required. It asks for a learning program designed to bring out what has been put to rest by our education system - Curiosity and Courage with Responsibility. New age learning is to learn by self, in groups and from experts. Any time, any place.



Meaningful Application of Technology

At Global Learning Center, Campus Minds will learn to work on real projects, demonstrate real capabilities and solve real problems. Every solution will be a reflection of our mindset. Technology is learnt in the context of a business problem. Solutions are debated with an eye on its impact to business and community of users.



World class infrastructure

Mindtree Kalinga is built on four layers of infrastructure - physical, digital, intellectual and emotional which combine to give you a world class learning experience.

Imagine a world where you break the barriers of physical space for learning, living and working. There are no traditional classrooms - one can learn and work from anywhere. Right from open design of studios to flexible seating to green break-out areas to unique group of 8 living.

The campus has the next generation digital technology

that connects it with the world outside and brings the world in. Digital infrastructure includes top speed network, wireless access, high definition video conferencing systems, and of course a high end laptop for each of you.

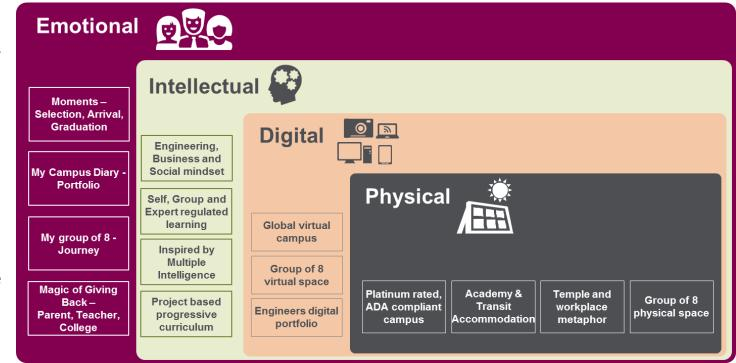
Orchard

Engineering and Technology

During the 90 days Orchard program, you work on real projects and learn from experienced practitioners. You will learn fundamentals and stream specific technical concepts in the context of the real world. To us, the heart of engineering is problem solving. As much as we believe in theoretical concepts, we declare a capability as acquired only when you can apply it to solve a problem. To improve your problem solving ability, you will be confronted with problems in all shapes and sizes aligned to the mindsets and capabilities you will acquire.

You will have access to homegrown content, learning videos on YouTube, and more importantly this Mindtree practitioner called the lead. While we expect you to go through the content and solve the problems on your own, the lead will clear your doubts, help you debug code and consistently review your work.





Campus Projects

We want the learning experience to be totally immersive and connected to the larger organization. You will be working on live projects that will actually be used in Mindtree Kalinga campus. In your projects, you will take part in various meetings – from planning your deliverables to reviewing your progress to presenting your work – as you will do later in your career.

Business

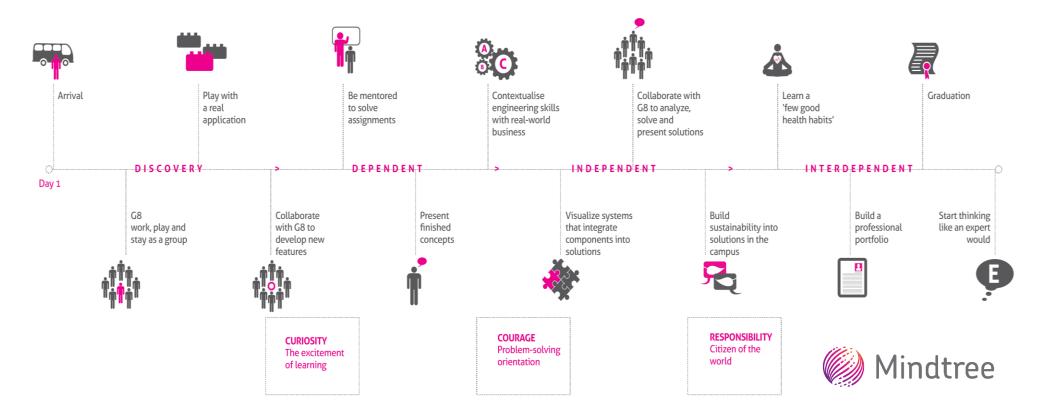
True engineers understand that a technical solution does not exist for itself, but to meet a customer need and achieve a business goal. Every time you work on a problem, we will help you understand the business context, impact and value of the solution.

Professional

As you enter the professional world, you will learn essential skills such as self-awareness, professional qualities and new age imperatives that are critical to survive and thrive in the global world we are part of.

Sustainability

Besides technical projects, you will do campus projects on areas such as energy conservation, waste management, campus sustenance, cafeteria management, landscape and gardening among others. Do we need to say there is engineering involved in all these areas? You will learn to use technology to manage your campus in a sustainable way.



Story Telling

Imagine sitting under a star-lit night listening to a story - the oldest and most interesting way to learn! As you go through the program, we will take you on a tour of our expertise led culture by sharing real stories of success and failures from customer projects.

Electives

We would like to keep you sufficiently challenged during the entire program. And for those who are faster in progress and quicker in grabbing new things, electives provide you with an opportunity to take up challenging assignments outside the normal course of the program. The electives are around the latest and coolest technologies like IoT, Digital. As the name suggests, these are optional and can be taken up by anyone who wants to go the extra mile.

Hackathon

Hackathons are the most happening events in the world of techies. As you get into your journey as a techie, you will get an opportunity to participate in a Hackathon event and showcase your skills.

Learning Advisory

Your learning program will be an exhilarating, challenging, inspiring, illuminating journey. The path will be both smooth and rocky with its ups and downs and twists and turns. You will have hurdles to climb and milestones to cross. We will provide you with all the resources and support you need, but your learning is ultimately in your own hands. What will keep you going is hard work, discipline and motivation. Having said that, our success is in your success and we will leave no stone unturned to ensure you complete the journey with flying colors.

Individual Learning Plans

Your calendar has details of daily and weekly rhythms. Have an eye on the calendar always. It gives you an idea on the capabilities planned, link to content and more. Be prepared for the next day, by watching the suggested videos and reading up the content. Practice until you can convincingly work out a given problem.

We understand that people learn in different paces and styles. When you are struggling with your capabilities, you can catch up once again on the topics you have not yet mastered. On the other hand, when you are doing very well, you can work on additional projects that would add value to your portfolio. Although, you will get a fair idea of your standing from the periodic reports shared by us, you must assess yourself objectively to decide your course of action. Take up additional challenges only if you are extremely comfortable with the standard capability spread. Use your buffer time judiciously to catch up on unclear capabilities rather than pursuing an out of reach challenge.

Portfolio

Portfolio is an expression of professional credibility. Unlike CV's, portfolios present multi-dimensional view of a person. While Orchard team will feed a comprehensive capability report to your portfolio, you must capture your interesting work, contributions, experiences, achievements, courses, hobbies, wishes and all that expresses the professional in you. We will consider the Orchard program a success, if you create an impressive portfolio for yourself at the end of the program. It's your portfolio, it's your career – so you have to own it.

Along with your successes, we want your failures to figure in your portfolio too. Every failure is a learning opportunity. No one likes to makes mistakes, but they can lead to lasting knowledge. In Orchard, failures are celebrated and they find a special place in your portfolio.



Pre-joining Preparation

We are busy preparing to welcome you to Mindtree family and make your learning journey a fruitful one. We would want you also to prepare well as you wait excitedly for the date of joining.

At Orchard, you will be allocated to various technologies based on the organization's business needs and you will build capabilities accordingly. Irrespective of your allocation, coming equipped with fundamental knowledge on any of the programming languages will help you tremendously in Orchard. You can find our expectations, few helpful links to meet those expectations and examples of sample problems to solve in the appended sheets. While these are in JAVA and C#, you could choose any one language of your choice to meet the expectations.

While we will help you to become the engineer of tomorrow, you will have to help us build the Mindtree of tomorrow.

Welcome to Mindtree. Welcome to possible.

Team Orchard



JAVA						
Capabilities	Scope	Reference	Comments	Sample problems to solve		
Identify and Create basic classes and Objects	 How to represent class in Java? How to create objects in class? Create main class and create object of different classes and call the methods of object. Create sample console application. 	https://www.youtube.com/watch?v=NLxb CM4wugs&list=PLEAC41E539A0874DD		Create a simple console based application to display your name.		
Work with Primitive datatypes, methods and Conditional statements	 Use Datatypes as required(Primitive datatypes: int, long, float, double, boolean, char and String). Method calling and passing parameters to the functions. How to return value from method(string, Boolean). Use Conditional Statements (If/ If else/Switch Case). 	https://www.youtube.com/watch?v=NLxb CM4wugs&list=PLEAC41E539A0874DD		Create a class and add one main method and another method called "getFullName(String firstName, String lastName)". Call getFullName() method from Main method to concatenate First and Last name.		
Work with arrays and loops	 Use Loop statements (For/ While/ Do While). Declaring Arrays and storing sequence of values. How array works with basic flow. Looping over array, insert ,deleting ,updating with example. 	https://www.youtube.com/watch?v=NLxb CM4wugs&list=PLEAC41E539A0874DD	Watch first 17 videos	 Write a program that takes n values from user and then sorts them in ascending order. Write a program that copies the values of one array to a second array in reverse order. 		
ΟΟΡ	 Introduce 4 pillars with example(encapsulation, abstraction, inheritance and polymorphism) Write code using "Private" access modifier to achieve Encapsulation. Write code using "Abstarct classes" to achieve Abstraction. Write code using "extends and Implements" keyword to achieve Inheritance. Write code using Method Overloading and Method Overriding to achieve Polymorphism. 	https://www.youtube.com/watch?v=NLxb CM4wugs&list=PLEAC41E539A0874DD		Create a console based application using all the 4 pillars.		
Use basic try/catch block for Exception Handling	Define exception handling in Java.Use basic Try/Catch block to handle exception.	https://www.youtube.com/watch?v=hBp9 HvXOHxQ&index=21&list=PLEAC41E539A0 874DD	Watch video 21	Add try/catch block for the sorting program.		
Write simple DDL & DML statements	• Write SQI queries using Create, Drop, Select, Update, Insert and Delete statements		Watch 1,2,3,4,5 and 6 videos	Create Tables using MySQL and insert and reterive data.		
Connect to Database using JDBC	 Basic steps to create DB connection and do transaction using MySql driver 	https://www.youtube.com/watch?v=-0Mj- fAilcl&list=PL- lbf_8bVpgyLJQUFQcvj_tK1p8anPT_y	Watch 4,5,6 and 7 videos	Create a class to access the DB tables using JDBC		



C#					
Capabilities	Scope	Reference	Sample problems to solve		
and Objects	 How to create objects in class? Create main class and create object of the entity classes and call the methods of object. 	https://www.youtube.com/watch?v=LfZ0LQCoM Yg https://www.youtube.com/watch?v=IVvX6NNx3 ow https://www.youtube.com/watch?v=9n2MJZEJec	Create a simple console based application to display your name.		
methods and Conditional statements	Primitive DatatypesMethod calling and passing parameters to the	<u>U</u> https://www.youtube.com/watch?v=SXmVym6L 8dw&list=PLAC325451207E3105	Create a class and add one main method and another method called "getFullName(String firstName, String lastName)". Call getFullName() method from Main method to concatenate First and Last name.		
	 Loop statements (For/ While/ Do While) Arrays How array works with basic flow. Looping over array, insert ,deleting ,updating with example 		 Write a program that takes n values from user and then sorts them in ascending order. Write a program that copies the values of one array to a second array in reverse order. 		
ΟΟΡ	 Introduce 4 pillars with example(encapsulation, abstraction, inheritance and polymorphism) Write code using "Private" access modifier to achieve Encapsulation. Write code using "Abstarct classes" to achieve Abstraction. Write code using "extends and Implements" keyword to achieve Inheritance. Write code using Method Overloading and Method Overriding to achieve Polymorphism. 		Create a console based application using all the 4 pillars.		
Use basic try/catch block for	 Define exception handling in .net 	https://www.youtube.com/watch?v=9qHb- 2Edg7o	Add try/catch block for the sorting program.		
statements	 Understand overview of SQL Introduce DDL (Create, Alter, DROP and truncate) statements Introduce DML (Select,Insert,Update and Delete) statements 	http://www.w3schools.com/sql/default.asp	Create Tables using MySQL and insert and reterive data.		
_		http://www.youtube.com/watch?v=aoFDyt8oG0 k&list=PL6n9fhu94yhX5dzHunAl2t4kE0kOuv4D7	Create a class to access the DB tables using ADO.net		

